Here are the **essential** things you need to know about the Australia Awards

APPLICATION PROCESS



The


Australia Awards

application process

is open and competitive, providing equal opportunity to all eligible citizens regardless of gender, ethnicity and disability.














What are the important dates to remember?

February to

April Online Application May to June Screening of **Candidates**

Panel Interview

August Selection of **Candidates**

August to November

> **Pre-Mobilisation Activities** (Course Counselling, Pre-Departure Briefing, University Placement, Processing of Visa)

Online Application



Applications are submitted online through the Australia Awards Philippines online application system www.australiaawardsphilippines.org

> Find out if you're eligible. Get assessed through our


online pre-qualification test.

Create an account in our online platform

to begin your application. Verify your email and log in on your account.

Upload documents.

Once logged in, you can find on your dashboard an application link where you can fill in your details* and upload required documents.



Keep deadline in mind.

Deadline of applications is every 29 April 11:59pm (Canberra time) or 9:59pm (Manila time)

*Australia Awards Scholarships adheres to the Philippine Government's Data Privacy Act of 2012 and its implementing rules and regulations, and complies with the Australian Government's Privacy Act 1988.

The Application Form

The form has 15 sections



- Personal details
- 2 Education
- 3 Professional certifications 4 Current and previous employment
- 5 Memberships
- 6 Consultancies
- 7 Relevant trainings, seminars, etc.
- 8 Memberships in organisations
- 9 Awards and citations
- 10 Publications
- 11 Proposed study
- 12 Re-entry action plan (REAP)
- 14 Previous scholarships

13 Supporting statement

15 Equal opportunity

Tips in submitting an application



You can work on

the form section by section, and "save as you go" until you are ready to submit your application. (It's not something you fill out and complete

in one go.)



has a corresponding word count.

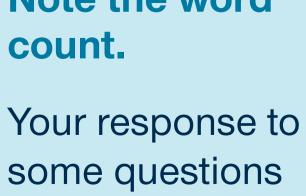


information. Ensure that you

provide accurate information especially your



to submit your application.



personal details (i.e., contact details).